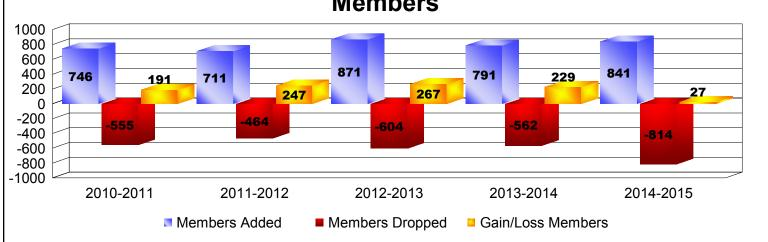
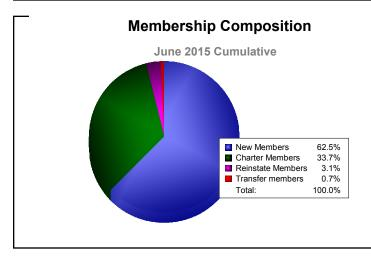
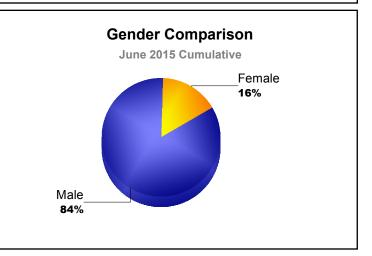
District 324B4

Year	New Clubs	Dropped Clubs	Gain/ Loss Clubs	New Members	Charter Members	Reinstate Members	Transfer Members	Total Member Added	Total Members Dropped	Gain/ Loss Members
2010-2011	9	-7	2	427	257	62	0	746	-555	191
2011-2012	8	-2	6	478	200	30	3	711	-464	247
2012-2013	10	-5	5	482	327	57	5	871	-604	267
2013-2014	9	0	9	538	228	22	3	791	-562	229
2014-2015	10	-5	5	526	283	26	6	841	-814	27
Average	9	-4	5	490	259	39	3	792	-600	192
8 6 9 2 0 -2 -4 -7 -7 -7 -2 -2 -2 -2 -2 -2 -2 -2 -2 -2										
r.	2010-20						ain/Loss Clubs		2014-2015	
Members										







MBR0065